

BIBLE CONVERSATIONS WITH SIGHT WORDS INSTRUCTIONS FOR EDUCATORS

Tessa, a 2-year old girl, would often ask her Mum, Maya, lots of questions as they read bible picture books together. And Maya would make up scenarios to explain the pictures.

"Why is she sad?", Tessa would ask.

"Maybe she does not have food to eat. Would you share your food with her?", Maya would respond.

What is the donkey doing here? Why is she carrying a water jar? Why did the fish swallow the man? And the list goes on...

By the time Tessa was four years old, she was asking to read the bible during the family's devotions. She would read the words she recognised while Maya would read the words she didn't yet recognise. All those years of studying bible picture books and practising sight words have helped build Tessa's confidence and ability.

On the other hand, Mrs Johnson, Maya's neighbour often found it fascinating whenever she visited Maya and her family and heard bible conversations.

Mrs Johnson has a six year old son but they had never discussed the bible. They attend church services once in a while, but Mrs Johnson could never figure out how to even start a bible conversation with her son.

Parents can often find it difficult to talk about God with their kids especially if it's never the norm at home. Starting a bible conversation with your child can be very daunting when you don't know how to start or when you feel they are too young to understand. Well, the truth is, our kids are never too young to understand the good news. We would do well to introduce our Christian faith and the message of salvation to them at an early age.

With this *Bible Conversations with Sight Words*, parents, Sunday school teacher, kids club coordinator, evangelists, Christian educator, etc. can help children learn and read events, stories, lessons etc. from the bible.

In this resource, we have combined sight words with illustrations to help kids grasp and understand bible stories before they are ready to read full bible stories. On each card, there is a sight word (e.g., for, you, me, and), a bible reference, a sentence and a picture illustrating the sentence. The sentence is taken from

©2022. GodlyPearls 2 | Page

each bible reference and can be expanded to tell bible stories and events.

There is also a tracing book attached to help kids practise their writing and engage with the sentences from the bible.

There are two series containing 50 sight words each — that's a total of 100 sight words.

(Note: Series I and Series 2 will be uploaded at different times on the website. So, please check our <u>Facebook</u> <u>page</u> to know when we have uploaded Series 2).

It is our sincere desire, hope and joy that each child might come to experience love and grace in Jesus as they understand His words. That they might come to develop a personal and lifelong relationship with our Lord and Saviour Jesus Christ.

How can I use this Bible Conversations with Sight Words?

The Bible Conversations with Sight Words can be used in the following ways:

I. Teach kids to recognize the words
Sight words help children make sense of what they read in a text. When kids can read these sight words, they are set to better understand the full

text in a bible. Point to a card and ask the child to spell the letters out. Then, sound out the word to the child.

2. Tell bible stories.

Engaging and holding the attention of kids is no easy feat. You can use each card to tell a quick and simple bible story in your own words. You don't have to say the whole story. It is more like informing them. For example, for the word "THIS", the sentence reads "This is not fair, the older son told his father". You can then say, "do you know that this father really loves his sons? Let me tell you the story".

3. Focus on scriptural lessons, principles, and values. There are scriptural principles of love, sharing, forgiveness, salvation, etc. that have been illustrated on the cards. So, you can use them to introduce and explain these godly values to your kids. We have included bible references on each card for your personal reference.

4. Engage the child.

We have included two sets of tracing books in the Bible Conversations with Sight Words. Tracing books

can be used as subtle ways of reinforcing the words in the mind of the child.

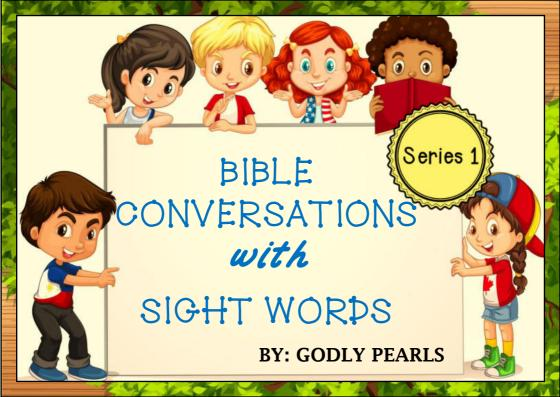
5. Conversation starter.

If the child is aware of a bible story that a card illustrates, then, ask the child questions relating to the story. For example, "who did this?" or "who said this in the bible?" Point to a picture and ask them to describe what they see.

We hope you will find these resources useful in your homes, classes, churches, or any other location where you teach children the word of God.

We welcome any feedback you might have about using these resources. Please contact us at contact@godlypearls.com or on our <u>Facebook page</u>.

Thanks, and God bless you. The Team at Godly Pearls ©2022. GodlyPearls



Bible Conversations with Sight Words (Series 1)

- Learn to read the sight words
- Read the sentences and stories around the sight words using the given bible references
- * Explore and discuss godly principles, values and lessons.
- What lessons can you learn from the stories?

This resource was designed for parents, Sunday School teachers, Kids club teachers, Christian educators, etc.

This flashcard is not for sale. Thank you. ©2022. Godly Pearls. <u>www.godlypearls.com</u>









The Lord is my shepherd

Psalm 23:1









Joseph was a leader in Egypt

Genesis 41:41





The poor woman put two coins in the bag.

Luke 21:1-4









) God loves you and me

IJohn 3:1









It is good to thank God

Psalm 92:1



©2022. GodlyPearls





Jesus went up into the sky

Acts 1:9







Esau was very tired

Genesis 25:29

©2022. GodlyPearls







Jesus died on the cross for me

Romans 5:8







The boy ran as fast as he could

I Samuel 20:36



With





Ruth went to the city with Naomi

Ruth 1:18-19

Godly Pearls ★www.godlypearls.com







His coat was too heavy

I Samuel 17:5





Do not be afraid, Jesus said to the man

Mark 5:36



This



"This is not fair", the older son told his father

Luke 15:28-29









Jonah tried to run away from God

Jonah I:3







The woman had only one son

Luke 7:12

©2022. GodlyPearls







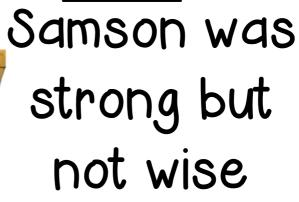
Moses had a rod in his hand

Exodus 4:2

Godly Pearls ★www.godlypearls.com









Judges 16:17

Not





I will not stop praying for you

n

Ephesians 1:16

Godly Pearls ★www.godlypearls.com

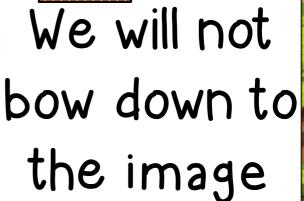
©2022. GodlyPearls











Daniel 3:15-18



Your

Dip your body in the river seven times

3 Godly Pearls ★www.godlypearls.com

2 Kings 5:10







I can do all things because Jesus makes me strong

Philippians 4:13







I will use my gifts to help others



Romans 12:6-8



Gideon built an altar to the Lord

Judges 6:24









She made some food for Elijah

1 Kings 17:13,15



©2022. GodlyPearls

Has





All power has been given to me

Matthew 28:18









Do you have any food here?

John 21:5





If we say sorry, God will forgive our sins

IJohn I:9



Will





'I will go back to my father', the son said

Luke 15:18

Godly Pearls ★www.godlypearls.com



Out

The woman ran out of the house

2 Kings 4:22









Obey God's laws then you will do very well

Joshua I:8







God loves me so much

John 3:16





Her



Miriam took care of her brother

Exodus 2:4



©2022. GodlyPearls





His hair was white like snow

Revelation 1:14









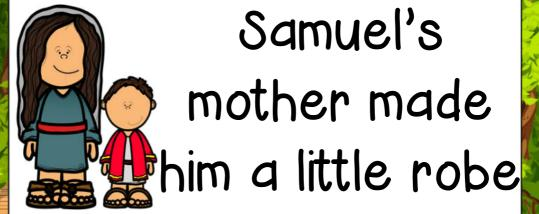
I can say no to bad friends

Proverbs I:10



Him







I Samuel 2:19

©2022. GodlyPearls

Into



He dipped the spoon into the pot



I Samuel 2:14








Jesus told the leper to go and see the priest

Luke 5:14



Two





Genesis 7:9





The woman called them to see Jesus

John 4:29







To be wise is better than to have lots of money

Proverbs 8:11









Jesus is my Saviour

Matthew 1:21









God has been so good to me

Nehemiah 2:18





Samuel Samuel

The Lord called out, "Samuel, Samuel"



I Samuel 3:10









I am a child of God

John 1:12

Godly Pearls ★www.godlypearls.com





The river flowed over its bank

Joshua 3:15



Godly Pearls ★www.godlypearls.com

©2022. GodlyPearls



Day

God made the light on the first day



Genesis I:3-5







The women did not see the body of Jesus in the tomb

Get





Get on your horse quickly! It's about to rain.

Godly Pearls ★www.godlypearls.com

1 Kings 18:44









Genesis 1:26





May

May I know your name?

Genesis 32:27



COPYRIGHT

<u>Terms of Use:</u> This free printable resource was designed for parents, Sunday School teachers, Kids club teachers, children evangelist, Christian educators, etc, to teach Kids. It is for your personal use.

Please respect the work, time and copyright of this resource and other materials (e.g., clip arts and fonts) used in this resource.

Please, DO NOT sell, host, reproduce, giveaway, or store for any reason other than personal uses.

Please share and encourage others to visit www.godlypearls.com/resource-centre/ where they can download a free copy of this and other resources directly from our resource page. Thank you for your honesty!

ATTRIBUTION THANK YOU TO THESE CLIP ARTISTS

Some images were designed by Brgfx @Freepik.com

₩-

ᢤ.

₩-

፟









Some images are from ©FreeBibleImages License:CC-BY-NC





This resource is not for sale. Thank you. @2022. Godly Pearls. $\underline{www.godlypearls.com}$





THANK YOU!

Thank you for downloading this resource.

፠

₩.

₩-

፠•

We hope you find it impactful on you and the kids you teach the word of God. We hope this resource will enable a deeper understanding of who God is - and help develop a personal and life-long relationship with God who loves us so much.

Please do not hesitate to contact us if you have any questions. We will be happy to help as much as we can.

LET'S CONNECT!

We would love to connect with you. Find us through any of the contacts below


Website: Visit <u>www.godlypearls.com</u>

Facebook Page: Godly Pearls
Instagram: @godlypearlsnz

Twitter: @godlypearls 10

Email: contact@godlypearls.com

Godly Pearls ★www.godlypearls.com



TRACING BOOK

BY: GODLY PEARLS

Bible Conversations with Sight Words (Series 1) Tracing Book

- Trace out the sentence for each sight word
- Can you remember the bible story for each sight word?

This resource was designed for parents, Sunday School teachers, Kids club teachers, Christian educators, etc.

Please download Bible Conversations with Sight Words (Series 1) from our website to use with this tracing book.

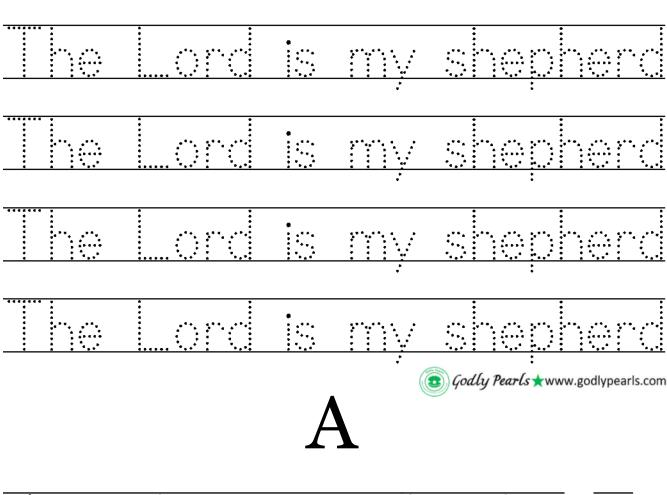
This resource is not for sale. Thank you.

©2022. Godly Pearls. www.godlypearls.com

©2022. GodlyPearls



The



Loseph was a leader in

©2022. GodlyPearls

(3)

In

COINS IN THE DOWN TO THE TWO THE

You

It

It is good to thank God
It is good to thank God
It is good to thank God

⑤ Godly Pearls★www.godlypearls.com

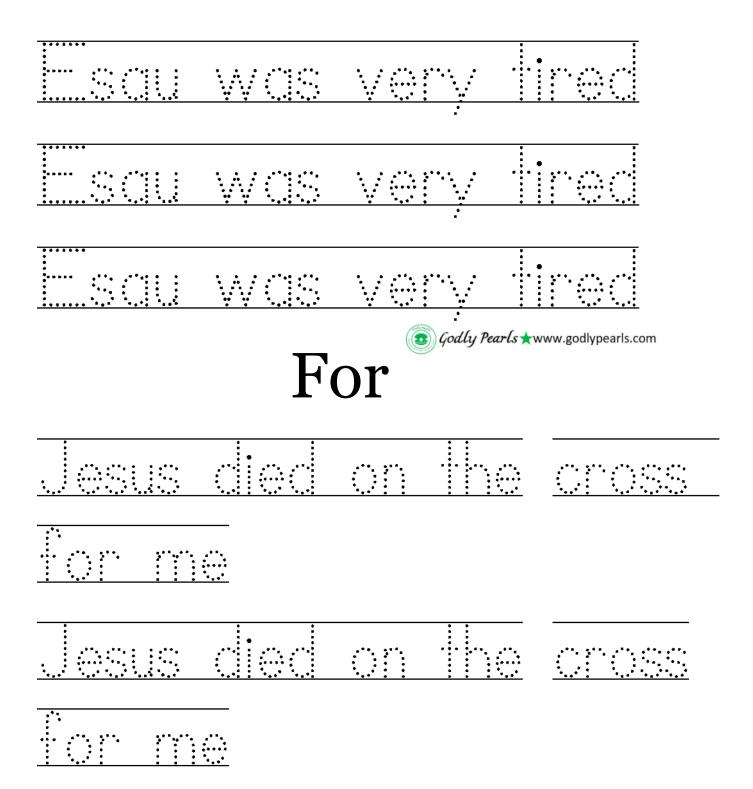
Up

Jesus went up into the Jesus went up into the

©2022. GodlyPearls



Was





As

Godly Pearls ★www.godlypearls.com

With

Ruh went to the city
with Naomi
Ruh went to the city
with Naomi





His

His coal was too heavy
His coal was too heavy
His coal was too heavy

⑤ Godly Pearls★www.godlypearls.com

Be

Do not be afraid, Jesus


Said to the man

Do not be afraid, Jesus

Said to the man

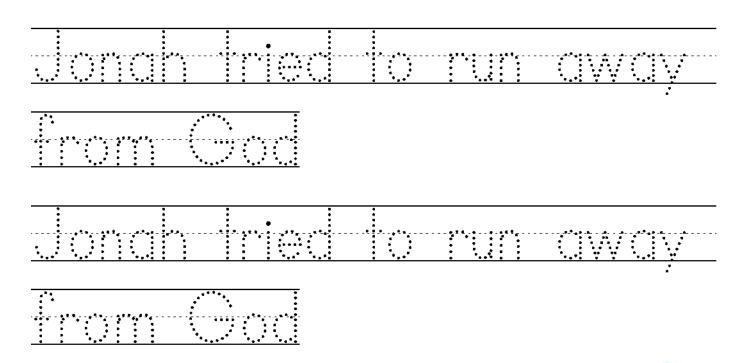


This



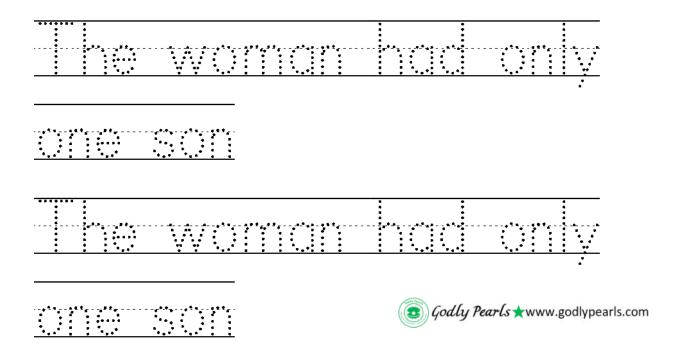
From

Godly Pearls★www.godlypearls.com



©2022. GodlyPearls

One



Had

Moses had a rod in his

Moses had a rod in his

hand



But

Godly Pearls ★www.godlypearls.com

Not

will not stop praying for you

will not stop praying for you





We

Godly Pearls ★www.godlypearls.com

Your

Dip your body in the river seven times

Dip your body in the river seven times





Can

Lesus makes me strong

Lesus makes me strong

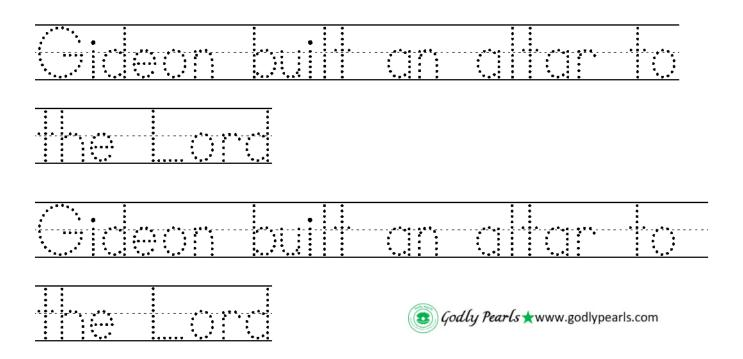
Jesus makes me strong

Use Godly Pearls

I will use my gifts to help
Others
I will use my gifts to help



An



She

She made some food for

Elijah

She made some food for

Elijah

©2022. GodlyPearls

Has

Godly Pearls ★www.godlypearls.com

Do

Do you have any food

Do you have any food

Tere:



If


Godly Pearls ★www.godlypearls.com

Will

idher, he son said
idher, he son said



Out



Then


Vou will do very well

Obey God's laws hen

you will do very well



So



Her

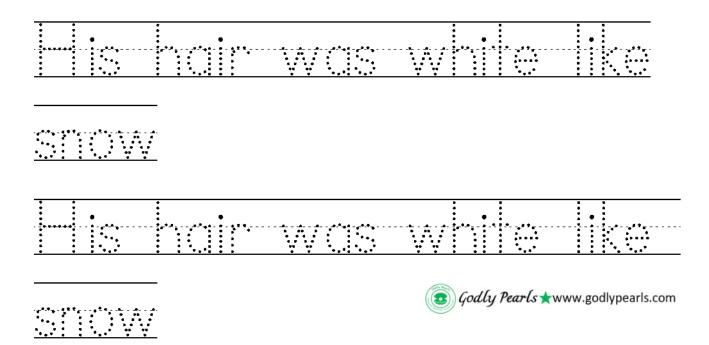
⑤ Godly Pearls★www.godlypearls.com

Miriam took care of her brother

<u>Miriam look care of her</u> brother



Like



Him

Samuels mother made
him a little robe
him a little robe



Into

Godly Pearls ★www.godlypearls.com

Two

Some of the animals went into the ark two by two into the ark two by two into the ark two by two

Go



See

The woman called them

To see Jesus

To see Jesus

To see Jesus



No

Godly Pearls ★www.godlypearls.com

Than

To be wise is better than

to have lots of money

To be wise is better than

to have lots of money



My

Jesus is my Saviour
Jesus is my Saviour
Jesus is my Saviour




Been

God has been so good to me

God has been so good to me

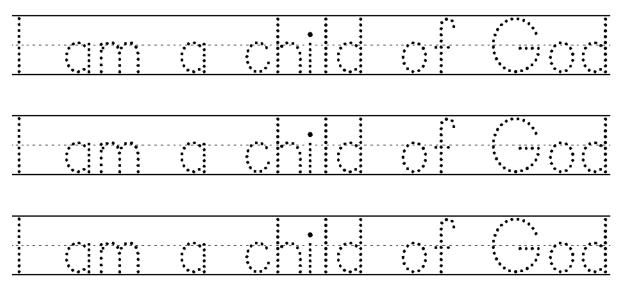
©2022. GodlyPearls

Called



© Godly Pearls★www.godlypearls.com

Am





Its

Godly Pearls ★www.godlypearls.com

Day

God made the light on the first day.

The first day.

The first day.



Did

The women did not see the body of Jesus in the tomb

The women did not see the body of Jesus in the tomb

Get

Quickly: Its about to rain
Quickly: Its about to rain
Quickly: Its about to rain



Godly Pearls www.godlypearls.com

Made

Godly Pearls ★www.godlypearls.com

May

May know your name:

May know your name:

May know your name:



COPYRIGHT

<u>Terms of Use:</u> This free printable resource was designed for parents, Sunday School teachers, Kids club teachers, children evangelist, Christian educators, etc, to teach kids. It is for your personal use.

Please respect the work, time and copyright of this resource and other materials (e.g., clip arts and fonts) used in this resource.

Please, DO NOT sell, host, reproduce, giveaway, or store for any reason other than personal uses.

Please share and encourage others to visit

www.godlypearls.com/resource-centre/ where they can download a free copy of this and other resources directly from our resource page.

Thank you for your honesty!

THANK YOU TO THESE CLIP ARTISTS





LET'S CONNECT!

Website: Visit <u>www.godlypearls.com</u>

Facebook Page: Godly Pearls

Instagram: @godlypearlsnz

Twitter: @godlypearls 10

Email: contact@godlypearls.com

This resource is not for sale. Thank you. www.godlypearls.com



